TROLLEY-MOUNTED HOSE REELS

N° 222-AC

Work safely, move with ease



ADVANCED FLUID MANAGEMENT SOLUTIONS









DESIGN IS AN

Aut







## strong points



- Security system that prevents the handle rotation while the hose unreels, thus avoiding accidental damages to people or things.
- Fold-in handle as standard reduces the dimensions of the hose reel and simultaneously increases safety during use and movement.

- Rotation lock as standard eliminates the risk of involuntary drum rotation.
- Trolley brake as standard automatically locks the trolley when stationary.
- Hose guide as standard makes winding easy.
- AISI 304 or AISI 316 stainless steel version for particularly aggressive environments.
- Max reel capacity. The spring absence allows for the maximum utilization of the drum space.



#### Why choose a trolley-mounted hose reel?

It's the ideal solution for the following situations:

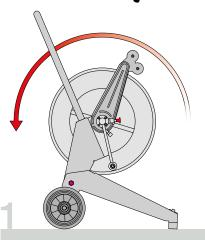
- if there's no free space on the wall or on the ceiling
- if you have to save money in order to the hose reels installed, moving one in more working points
- if you need to be closer to the working point

TROLLEY USE

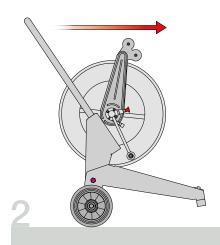
Stop & go\_



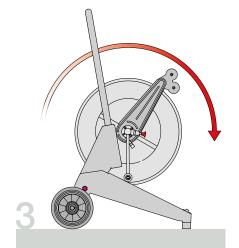
**We advise** activating the drum lock and folding in the handle while moving the trolley.



Tilt the handle downward: the super block system is automatically deactivated, but the trolley is still touching the ground.



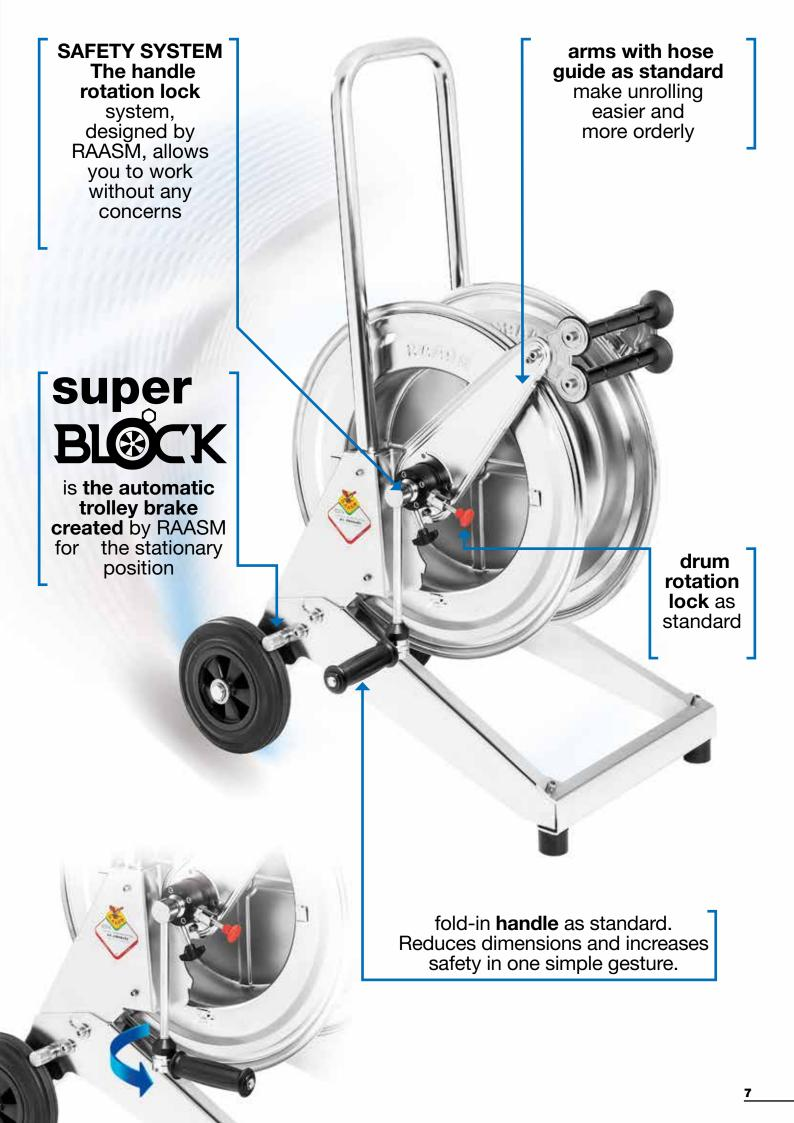
Tilt the handle further back and move the trolley in the desired direction.



Slowly release the handle until the trolley is resting completely on the ground: the super block system is activated automatically.

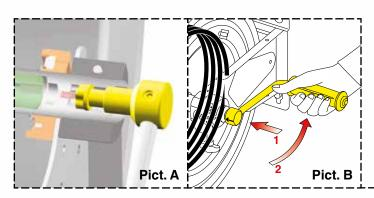


Technical characteristics	page	8
Series 530 galvanized and stainless steel	page	10
Series 540 galvanized and stainless steel	page	11
Series 560 galvanized and stainless steel	page	12





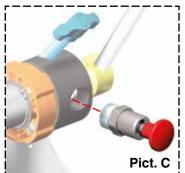
# Series 530-540-560 TECHNICAL CHARACTERISTICS



#### **SECURITY SYSTEM**

The hose reel is designed with a new security system that allows the handle to stay in place, avoiding the rotation during the manual hose unreeling (Picture A).

To rewind the hose, use the handle as follows (Picture B): 1 press on the knob that connects the handle to the drum 2 rotate handle counterclockwise



## **ROTATION LOCK** (Picture C) This special device stops any drum movement.

REGULATION CLUTCH

Allows to regolate the drum rotation speed during the hose unwinding.

SUPER BLOCK
Is the automatic trolley brake created by RAASM for the stationary position.

"STOP & GO"TROLLEY

Durable and user-friendly, it allows quick movement of the hose winder for operation in different work environments with the same equipment.

CENTRAL PIN

Available, depending on model, in galvanized steel or in stainless steel AISI 304 or AISI 316.

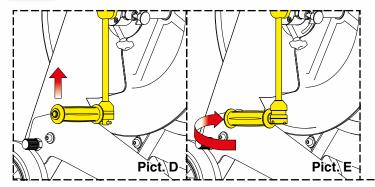
Suitable to work with different kinds of fluids and with passages sized to avoid pressure losses.

DRUM SUPPORT BUSHINGS

Drum support bushings in Tenaxid, self lubricating material resistant against corrosion.

SWIVEL JOINT

Designed with the ideal internal dimensions to guarantee the most possible flow. It is realized, depending on the model, in brass, AISI 304 or AISI 316 stainless steel, with seals in Viton® and Teflon®.



#### **FOLD-IN HANDLE**

The fold-in handle featured as standard on the trolley-mounted hose reels, can be used to reduce dimensions and increase safety.

Instructions for use:

Pict. D Push the handle upwards

Pict. E Rotate the handle right or left to fold it in.

To restore the handle's starting position push the handle upwards and turn it 90°.





## **Hose reel Series 530 Manual trolley-mounted**



The dimensions of the 530 Series manual trolley-mounted hose reels guarantee ample rewinding length while maintaining a lightweight and versatile product.







Note: All the hose reels in the table are without hose

TROLLEY-MOUNTED	GALVANIZED STEEL	AISI 304 S. STEEL	AISI 316 S. STEEL	Conne	ection
DRUM	PAINTED STEEL	AISI 304 S. STEEL	AISI 316 S. STEEL	inlet	outlet
Air - Water 20 bar - brass swivel joint - Viton® seals	236530.100	246532.100	-	F 1/2" G	F 1/2" G
Water max 130 °C 100 bar - AISI 304 stainless steel swivel joint - Viton® seals	236530.200	246534.200	256535.200 *	F 1/2" G	F 1/2" G
Water max 130 °C 200 bar - AISI 304 stainless steel swivel joint - Viton® seals	236530.300	246534.300	256535.300 *	F 3/8" G	F 1/2" G
Water max 130 °C 400 bar - AISI 304 stainless steel swivel joint - Teflon® seals	236530.350	246534.350	256535.350 *	F 3/8" G	F 1/2" G

<sup>\*</sup> AISI 316 stainless steel swivel joint

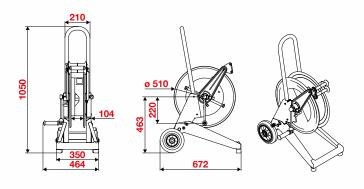
#### HOSE REEL CAPACITY

EXTERNAL HOSE Ø		SERIES 530
1/4"	14 mm	Length max 60 m
3/8"	17 mm	Length max 35 m
<u> </u>	20 mm	Length max 25 m
5/8"	21 mm	Length max 18 m
3/4"	27 mm	Length max 15 m
1"	34 mm	Length max 7 m



The hoses to be assembled on the hose reels must be suitable for the working pressures specified on the label.

#### **OVERALL DIMENSIONS (mm)**





## **Hose reel Series 540 Manual trolley-mounted**



The manual hose reel Series 540 is an efficient and simple solution to the handling of flexible hoses even up to 1".







Lighter and more manegeable

Note: All the hose reels in the table are without hose

TROLLEY-MOUNTED	GALVANIZED STEEL	AISI 304 S. STEEL	AISI 316 S. STEEL	Conne	ection
DRUM	PAINTED STEEL	AISI 304 S. STEEL	AISI 316 S. STEEL	inlet	outlet
Air - Water 20 bar	236540.100	246542.100	-	F 1" G	F 1" G
- <b>brass</b> swivel joint - <b>Viton</b> ® seals	236540.105	246542.105	-	F 1/2" G	F 1/2" G
Water max 130 °C 100 bar	236540.200	246544.200	256545.200 *	F 1" G	F 1" G
- AISI 304 stainless steel swivel joint - Viton® seals	236540.205	246544.205	256545.205 *	F 1/2" G	F 1/2" G
Water max 130 °C 200 bar - AISI 304 stainless steel swivel joint - Viton® seals	236540.300	246544.300	256545.300 *	F 3/8" G	F 1/2" G
Water max 130 °C 400 bar - AISI 304 stainless steel swivel joint - Teflon® seals	236540.350	246544.350	256545.350 *	F 3/8" G	F 1/2" G

<sup>\*</sup> AISI 316 stainless steel swivel joint

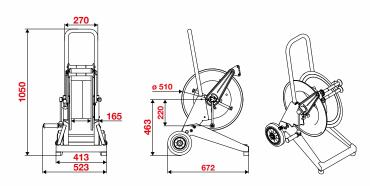
#### HOSE REEL CAPACITY

EXTERNAL HOSE Ø		SERIES 540
1/4"	14 mm	Length max 110 m
3/8"	17 mm	Length max 60 m
1/2"	20 mm	Length max 45 m
5/8"	21 mm	Length max 25 m
3/4"	27 mm	Length max 20 m
1"	34 mm	Length max 15 m



The hoses to be assembled on the hose reels must be suitable for the working pressures specified on the label.

### **OVERALL DIMENSIONS (mm)**





## **Hose reel Series 560 Manual trolley-mounted**





TROLLEY-MOUNTED	GALVANIZED STEEL	AISI 304 S. STEEL	AISI 316 S. STEEL	Conne	ection
DRUM	PAINTED STEEL	AISI 304 S. STEEL	AISI 316 S. STEEL	inlet	outlet
Air - Water 20 bar	236560.100	246562.100	-	F 1" G	F 1" G
<ul><li>brass swivel joint</li><li>Viton® seals</li></ul>	236560.105	246562.105	-	F 1/2" G	F 1/2" G
Water max 130 °C 100 bar	236560.200	246564.200	256565.200 *	F 1" G	F 1" G
<ul> <li>AISI 304 stainless steel swivel joint</li> <li>Viton® seals</li> </ul>	236560.205	246564.205	256565.205 *	F 1/2" G	F 1/2" G
Water max 130 °C 200 bar - AISI 304 stainless steel swivel joint - Viton® seals	236560.300	246564.300	256565.300 *	F 3/8" G	F 1/2" G
Water max 130 °C 400 bar - AISI 304 stainless steel swivel joint - Teflon® seals	236560.350	246564.350	256565.350 *	F 3/8" G	F 1/2" G

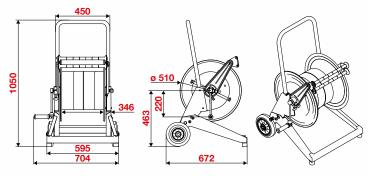
<sup>\*</sup> AISI 316 stainless steel swivel joint

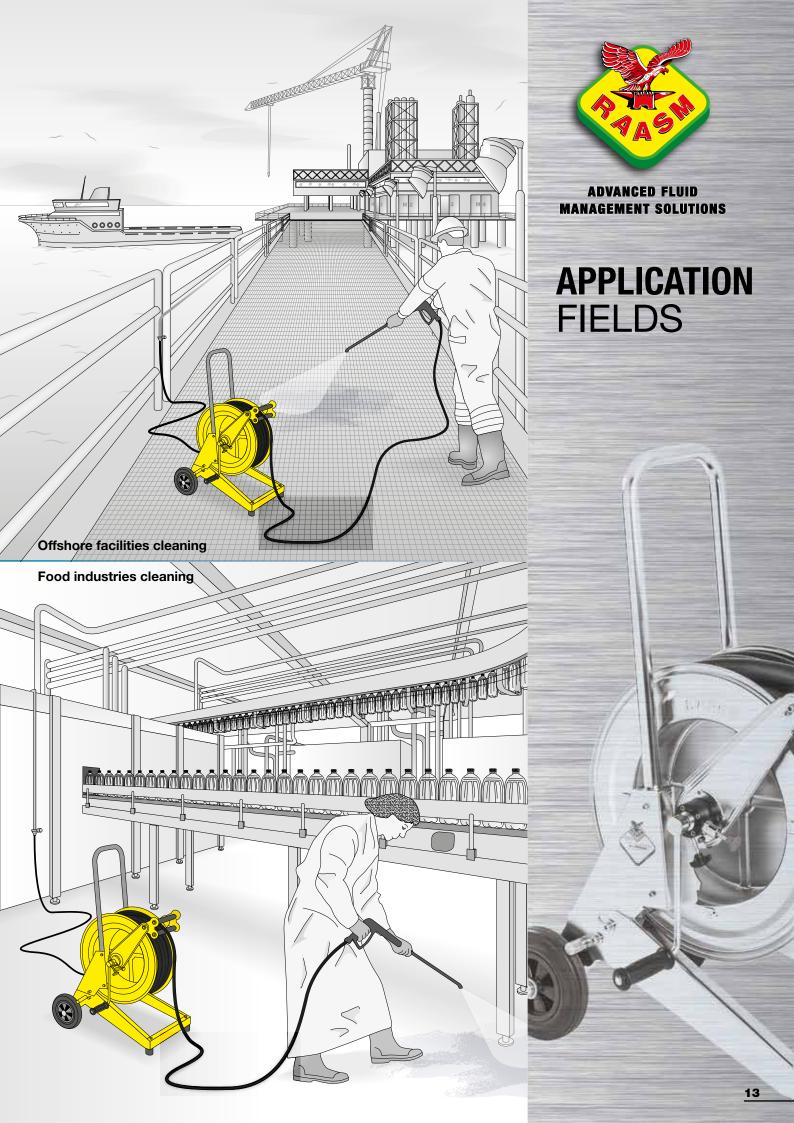
#### HOSE REEL CAPACITY

EXTERNAL HOSE Ø		SERIES 560
1/4"	14 mm	Length max 200 m
3/8"	17 mm	Length max 120 m
1/2"	20 mm	Length max 85 m
5/8"	21 mm	Length max 60 m
3/4"	27 mm	Length max 45 m
1"	34 mm	Length max 30 m

The hoses to be assembled on the hose reels must be suitable for the working pressures specified on the label.

### **OVERALL DIMENSIONS (mm)**





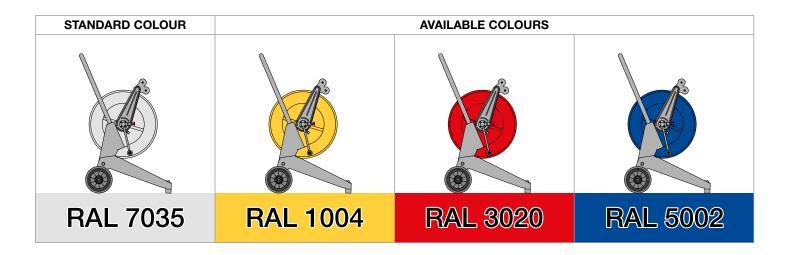
## **Product customisation**

RAASM offers the opportunity to order 530, 540 and 560 series in 4 different drum colours; depending on model the trolley could be in galvanized steel, AISI 304 or AISI 316 stainless steel. The customer without the constraints of minimum quantity, nor additional costs, can request the colour choosing from the proposed range.

This customization concerns only the colour and **does not include:** instruction booklets, labels, brands, etc. **Delivery times for the colour that is not standard may vary.** Different colours, in addition to those available or other customizations, must be valued each time and will be bound to minimum quantities and additional costs.



The products for which a customized colour is not specified, are supplied with standard grey colour as per catalogue



To order an item with a different colour from the standard, it is necessary to add the suffix:

/C2 for yellow colour Ral 1004

/C4 for red colour Ral 3020

/C5 for blue colour Ral 5002



# RAASM products are present worldwide through a network of qualified dealers.





## THREE WORDS TO DESCRIBE RAASM

## Technology

The starting point for the entire production cycle is the research and development of cutting-edge new solutions which lead to the development of high quality products, fully produced in **Italy.** 



## Quality

The quality of our product manufacturing has always been our absolute priority. To reach this goal rigorous testing accompanies every phase of the manufacturing process.



## Functionality

**RAASM** offers the most complete range of lubrication products suited to many sectors.

Our aim is to always be available to provide solutions to our customers.



Authorized distributor



RAASM S.p.A. 36022 S. ZENO DI CASSOLA (VI) Via Marangoni, 33 - ITALY

Export department
Tel. +39 0424 571130 - Fax 0424 571135
Technical department
Tel. +39 0424 571150 - Fax 0424 571155

info@raasm.com www.raasm.com

GΒ

WRCAVVCAR2016-GB